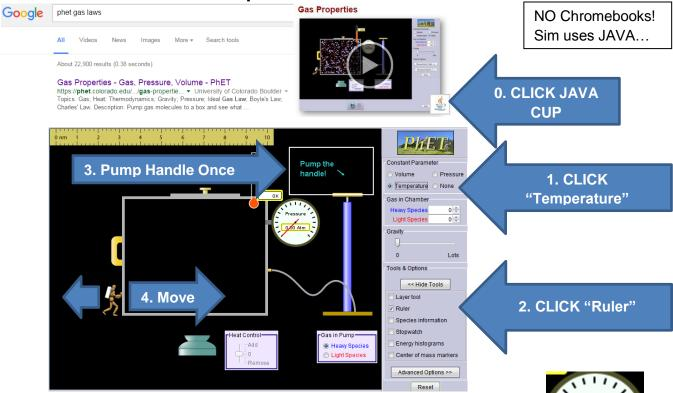
Gas Properties - There outta be a law!



## Part 1:

4. The diver is around the 3 on the ruler. Move the diver to 1, 2, 3, 4, 5, 6, 7 and 8. Record the pressures in the table, below:

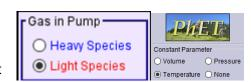
Ruler setting (independent variable, YOU control it!)	Pressure (atm) (dependent variable)
1	
2	
3	
4	
5	
6	
7	

5. What do you notice about the pressures in the table as you go down the column?

0,00 Atm

- 6. If you could pull the diver out to 0, what do you think the pressure would do??
- 7. If you could squeeze the diver into the 10 what would the pressure do???

Part 2: A. Click Reset . B. Select







C. Pump handle once.

D. Wait 10 seconds then change constant parameter to pressure:

1. What does the diver do to keep the pressure constant?



Use the temp.control to changethe temperature.Fill in the following table:



Temperature (K) (independent variable, YOU control it!)	Ruler setting (nm) (dependent variable)
100	
150	
200	
300	
400	
500	
600	

Temperature (K) (independent variable, YOU control it!)	Pressure (atm) (dependent variable)
100	
200	
300	
400	
500	
600	
700	
800	

- 2. What happens to the pressure as you change the temperature? (Sentence(s)!)
- 3. Play with the sim. Make the lid pop off. How did you do it?
- 4. Make the lid pop off again in a different way. How did you do it?

Part 3: A. Click Reset . B Select
Gas in Pump  Heaw Species  Constant Parameter  Volume Pressure  Temperature None
C. Pump handle once:
D. Wait 10 seconds then change constant
parameter to volume:
<ol> <li>Use the temp.</li></ol>
control to change
the temperature. Fill
•
in the following table: